

Informing social policies through research

The context of ex-ante and ex-post approaches

Christian Boehler, Rahel Kahlert 20 October 2020

EUROPEAN CENTRE FOR SOCIAL WELFARE POLICY AND RESEARCH

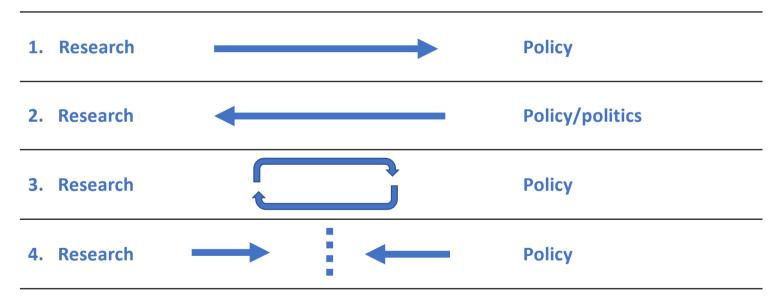


Informing social policies through research, but when and how?

- <u>When</u> during a policy cycle are research and evaluation effectively conducted?
- <u>What kind</u> of research is most suited to inform policy?
- <u>How</u> is research effectively conducted?



Models of how research relates to policy



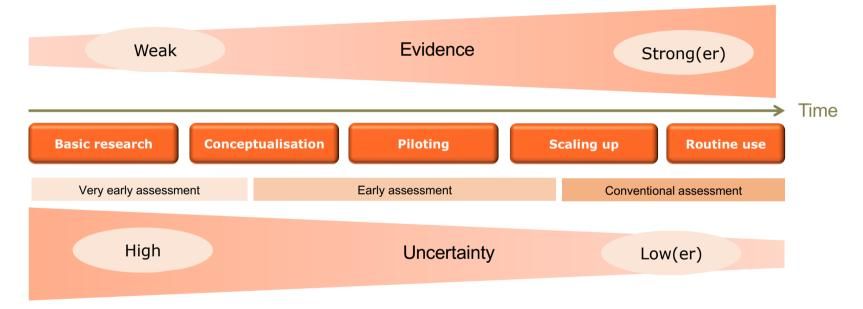
Source: Boswell C & Smith K (2017) Rethinking policy ,impact': four models of research-policy relations, Pelgrave Communications 3.44.



Scientific support along the (social) innovation life cycle

Informing social policies through research

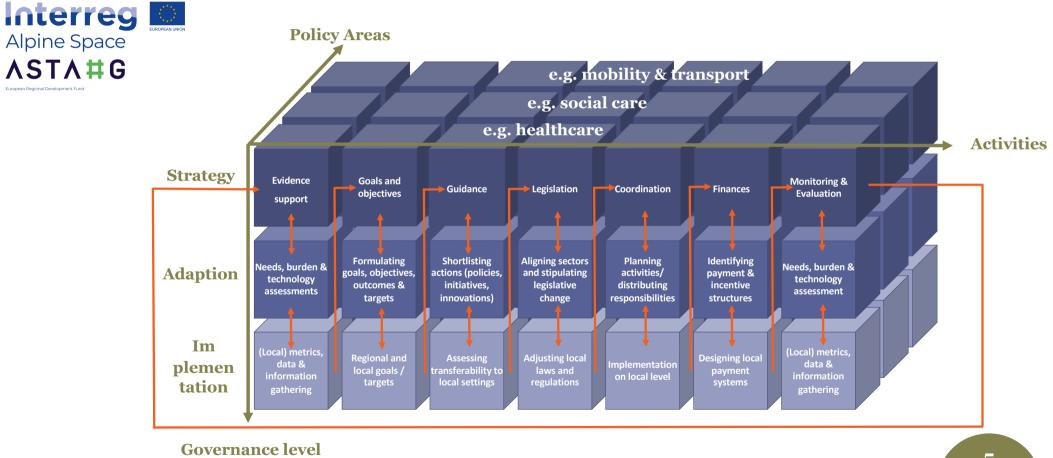
GAM 2020



- Scientific policy support should start early on and continue in an iterative fashion
- This process could be combined with 'horizon scanning' to identify promising social innovations

Scientific support along the policy cycle within multilevel governance

Informing social policies through research



*Figure from Geyer & Boehler et al., 2019

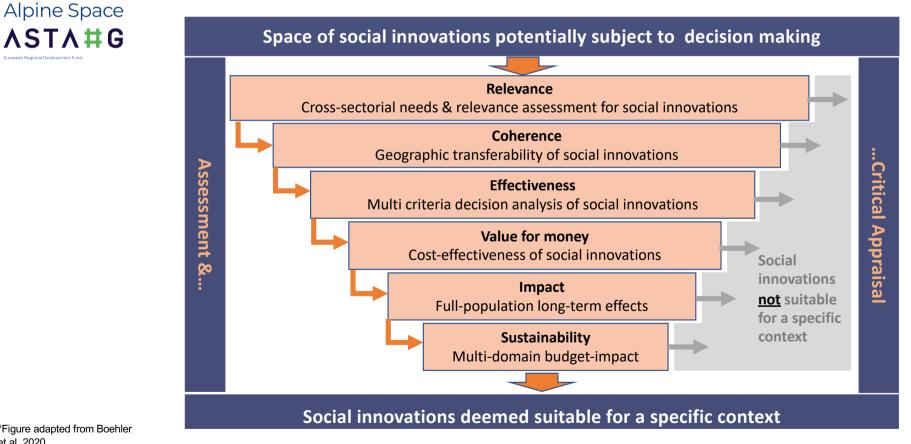
5

GAM 2020

Scientific support for cross-sectorial decisionmaking across traditional silos of governance

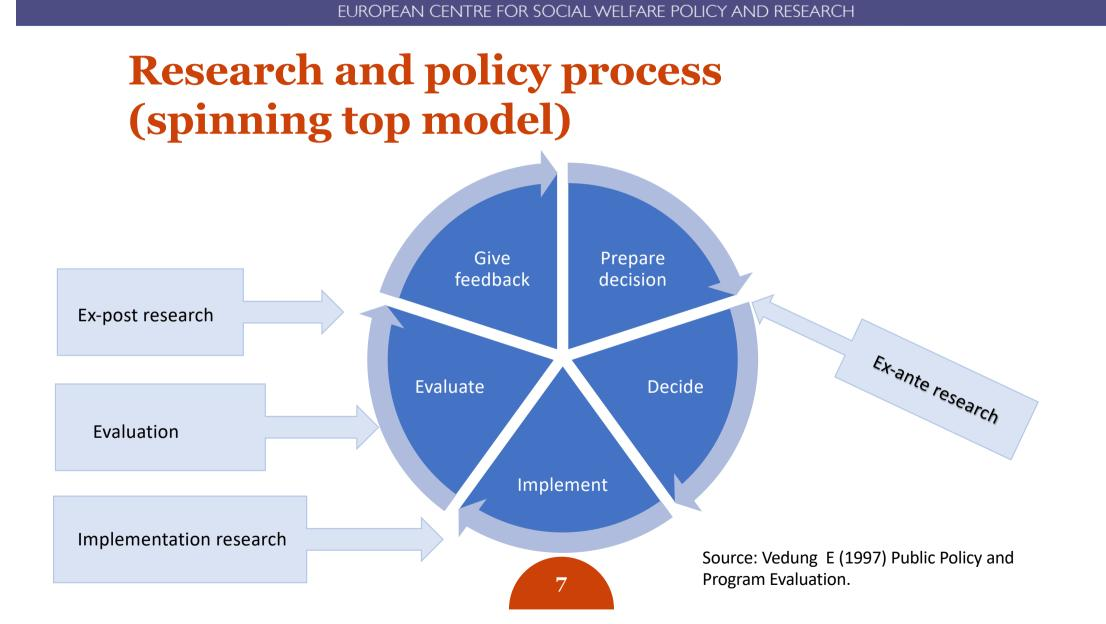
GAM 2020

Informing social policies through research



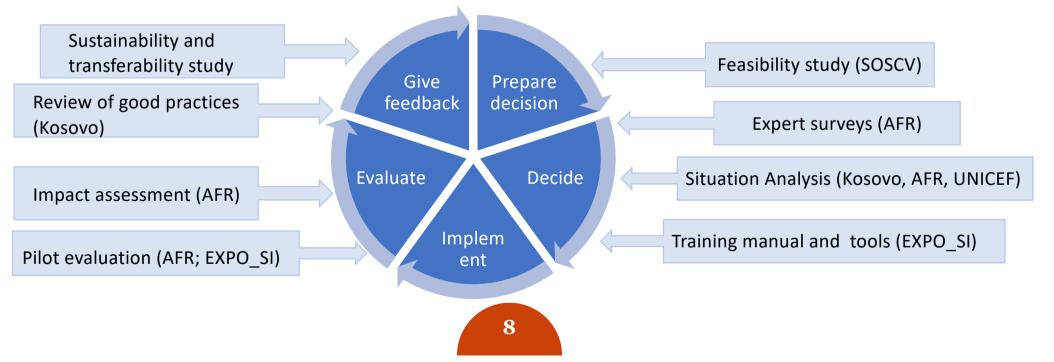
*Figure adapted from Boehler et al..2020

Interreg 🖸



Project examples

- Interreg Age-friendly Region (AFR)
- Kosovo social services for the most vulnerable
- Implementation of an integrated system for longterm care (LTC) in Slovenia (<u>EXPOSI_SI</u>)
- Feasibility study (SOSCV)
- Situation analysis Croatia (UNICEF)



Take aways to maximise research use

- Consider timing!
- Let research methods be driven by policy questions
- Stakeholder-participatory approach
- Do not forget to throughly plan dissemination!
- Follow-up even after project ended!



Kahlert@euro.centre.org

boehler@euro.centre.org

